


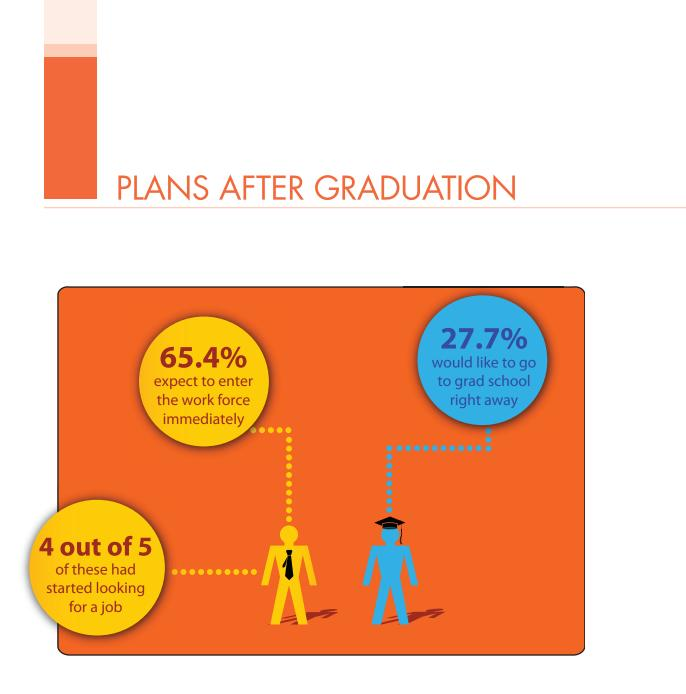
EXECUTIVE SUMMARY

The College Class of 2012 12 | 2012



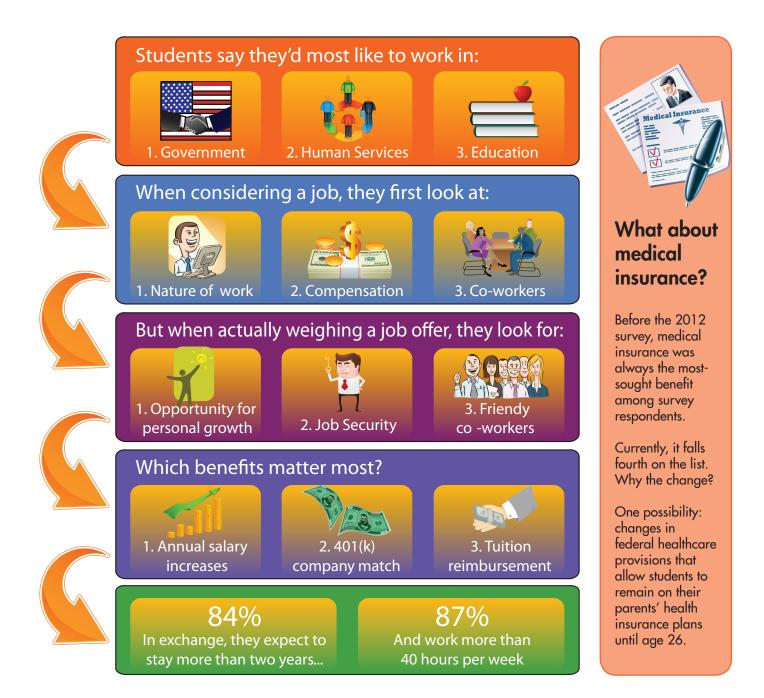


Courtesy of the National Association of Colleges and Employers

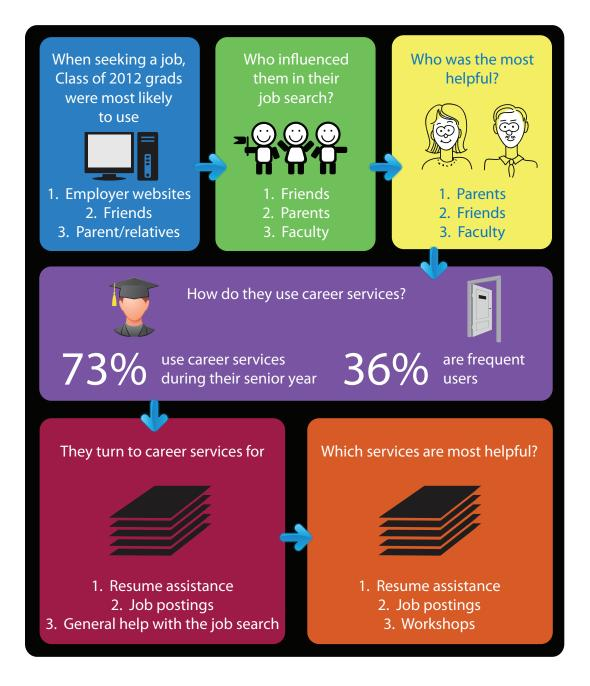


NACE's sixth annual *Student Survey* was conducted February 15, 2012, through April 30, 2012. A total of 59,063 students at 826 NACE-member institutions took part, including 15,715 seniors earning bachelor's degrees. Data reported here reflect responses from those seniors.


STUDENT EXPECTATIONS AND PREFERENCES



THE JOB SEARCH



Social Media in the Job Search





TODAY!

- featuring the latest, greatest thinking on social media for college recruiters - www.naceweb.org/events/social-media-mashup.aspx

INTERNSHIPS





Majors most likely to get job offers





See www.naceweb.org/ 2012-student-survey.aspx for details about how to order.



62 HIGHLAND AVENUE • BETHLEHEM, PA 18017-9085 610.868.1421 • 800.544.5272 www.naceweb.org